Why Do We Paint Easter Eggs? The Perfect Activity for 3-Year-Olds

Easter is a time for joy, hope, and renewal. It's a time to celebrate the resurrection of Jesus Christ and the victory of life over death. And what better way to celebrate than with a fun and festive activity like painting Easter eggs?

Painting Easter eggs is a tradition that dates back centuries. The earliest known Easter eggs were decorated in Mesopotamia over 5,000 years ago. These eggs were often dyed red, which symbolized the blood of Christ. Over time, the tradition of painting Easter eggs spread throughout Europe and eventually to the United States.



Why Do We Paint Easter Eggs? (Perfect For 4-7 Year

Olds) by Roy Popson

★ ★ ★ ★ ★ 4 out of 5 Language : English File size : 467 KB Text-to-Speech : Enabled Enhanced typesetting: Enabled Word Wise : Enabled Print length : 11 pages Lending : Enabled Screen Reader : Supported



Today, painting Easter eggs is a popular activity for people of all ages. It's a fun and easy way to add a touch of color and creativity to your Easter

celebration. And it's a great way to get kids involved in the holiday.

If you're looking for a fun and easy Easter activity for your 3-year-old, painting Easter eggs is a perfect choice. Here are a few tips to help you get started:

- Choose the right eggs. Hard-boiled eggs are the best choice for painting, as they are less likely to crack. You can also use plastic eggs, which are a great option for younger children.
- Gather your supplies. You will need food coloring, paint brushes, a cup of water, and a paper towel.
- Prepare your eggs. If you are using hard-boiled eggs, let them cool completely before painting. If you are using plastic eggs, simply wipe them down with a damp paper towel.
- Dye your eggs. Add a few drops of food coloring to a cup of water. Stir until the water is evenly colored. Dip your eggs into the water and let them sit for a few minutes, or until they have reached the desired color.
- Paint your eggs. Once your eggs are dry, you can start painting them. You can use any type of paint you like, but acrylic paint is a good choice because it dries quickly and is easy to use.
- Let your eggs dry. Once you have finished painting your eggs, let them dry completely before displaying them.

Painting Easter eggs is a fun and easy way to celebrate the holiday with your 3-year-old. It's a great way to get them involved in the holiday and to create some lasting memories.

The Symbolism of Easter Eggs

Easter eggs are more than just a fun and festive decoration. They are also a powerful symbol of the Christian faith.

The egg is a symbol of new life. When a bird lays an egg, it is not just laying an egg. It is laying the potential for new life. The egg is a symbol of hope and renewal.

The Easter egg is a reminder of the resurrection of Jesus Christ. Jesus died on the cross, but he rose again from the dead. The Easter egg is a symbol of the victory of life over death.


The Easter egg is also a symbol of the Christian community. Just as an egg is made up of many different parts, so too is the Christian community made up of many different people. We are all different, but we are all united in our faith in Jesus Christ.

The Easter egg is a beautiful and powerful symbol of the Christian faith. It is a reminder of the new life, hope, and renewal that we have in Jesus Christ.

Painting Easter eggs is a fun and easy way to celebrate the holiday with your 3-year-old. It's also a great way to teach them about the symbolism of Easter eggs and the Christian faith.

So grab some eggs, some paint, and some brushes, and get ready to create some beautiful Easter memories!


Why Do We Paint Easter Eggs? (Perfect For 4-7 Year Olds) by Roy Popson



★ ★ ★ ★ 4 out of 5


Language : English
File size : 467 KB
Text-to-Speech : Enabled
Enhanced typesetting : Enabled
Word Wise : Enabled
Print length : 11 pages
Lending : Enabled
Screen Reader : Supported





Poems About Our First Ladies: A Journey into the Lives and Legacies of America's Extraordinary Women

Immerse Yourself in a Literary Tapestry Woven with the Threads of History Prepare to be captivated by 'Poems About Our First Ladies,' a...



Embark on an Epic Adventure: The Colorado Trail 9th Edition

Unveiling the Treasures of the Colorado Trail Prepare to immerse yourself in the breathtaking wilderness of Colorado as you embark on an extraordinary hiking expedition...