
Everything Any Scuba Diver Needs To Know About Regulators

Regulators are one of the most important pieces of scuba diving equipment. They're responsible for delivering breathable air to your lungs, so it's essential that they're working properly.



SCUBA Diving Regulators 101: Everything any Scuba Diver needs to know about Regulators by Ken Gullette

| ★★★★ ★ 4.2 0 | λ | ut of 5 |
|----------------------|---|-----------|
| Language | ; | English |
| File size | : | 22740 KB |
| Text-to-Speech | ; | Enabled |
| Screen Reader | : | Supported |
| Enhanced typesetting | : | Enabled |
| Word Wise | : | Enabled |
| Print length | : | 45 pages |
| Lending | : | Enabled |
| | | |



In this article, we'll cover everything you need to know about scuba diving regulators, from choosing the right one to maintaining and repairing it.

Choosing the Right Regulator

The first step in choosing a scuba diving regulator is to determine what type of diving you'll be ng. If you're just starting out, you'll probably want a basic regulator that's easy to use and maintain. As you gain experience, you may want to upgrade to a more advanced regulator that offers better performance and features. There are two main types of scuba diving regulators:

- Single-stage regulators are the most basic type of regulator. They
 have one diaphragm that regulates the flow of air from the tank to your
 lungs.
- Two-stage regulators have two diaphragms. The first diaphragm regulates the flow of air from the tank to the second diaphragm. The second diaphragm then regulates the flow of air to your lungs.

Two-stage regulators are more efficient than single-stage regulators, so they provide better breathing performance. They're also more expensive, so they're not always the best choice for beginners.

In addition to the type of regulator, you'll also need to consider the following factors when choosing a regulator:

- The weight of the regulator. Regulators can be heavy, so it's important to choose one that's comfortable to wear.
- The size of the regulator. Regulators come in a variety of sizes, so it's important to choose one that fits your mouth comfortably.
- The features of the regulator. Some regulators come with features like purge buttons and adjustable venturi controls. These features can make diving more comfortable and enjoyable.

Once you've considered all of these factors, you can start shopping for a scuba diving regulator. There are many different brands and models of regulators available, so it's important to do your research before you buy.

Maintaining Your Regulator

Once you've chosen a scuba diving regulator, it's important to maintain it properly. This will help to ensure that your regulator is always working properly and that you're getting the best possible breathing performance.

Here are some tips for maintaining your scuba diving regulator:

- Rinse your regulator with fresh water after every dive. This will help to remove salt and other contaminants from the regulator.
- Lubricate your regulator regularly. The frequency of lubrication will depend on the type of regulator you have and the conditions in which you dive.
- Have your regulator serviced by a qualified technician once a year. This will help to ensure that your regulator is in good working Free Download and that it's safe to use.

By following these tips, you can help to extend the life of your scuba diving regulator and ensure that it's always working properly.

Repairing Your Regulator

If your scuba diving regulator ever needs to be repaired, it's important to take it to a qualified technician. Attempting to repair a regulator yourself can be dangerous and could void your warranty.


Here are some signs that your scuba diving regulator may need to be repaired:

- Your regulator is leaking air.
- Your regulator is difficult to breathe from.

Your regulator is making a strange noise.

If you notice any of these signs, it's important to take your regulator to a qualified technician as soon as possible.


Regulators are an essential piece of scuba diving equipment. By choosing the right regulator, maintaining it properly, and repairing it when necessary, you can help to ensure that you're always diving safely and comfortably.



SCUBA Diving Regulators 101: Everything any Scuba Diver needs to know about Regulators by Ken Gullette

| 🚖 🚖 🚖 🌟 4.2 out of 5 | | | | |
|--------------------------------|-------------|--|--|--|
| Language | : English | | | |
| File size | : 22740 KB | | | |
| Text-to-Speech | : Enabled | | | |
| Screen Reader | : Supported | | | |
| Enhanced typesetting : Enabled | | | | |
| Word Wise | : Enabled | | | |
| Print length | : 45 pages | | | |
| Lending | : Enabled | | | |





Poems About Our First Ladies: A Journey into the Lives and Legacies of America's Extraordinary Women

Immerse Yourself in a Literary Tapestry Woven with the Threads of History Prepare to be captivated by 'Poems About Our First Ladies,' a...



Embark on an Epic Adventure: The Colorado Trail 9th Edition

Unveiling the Treasures of the Colorado Trail Prepare to immerse yourself in the breathtaking wilderness of Colorado as you embark on an extraordinary hiking expedition...